

MONTHLY INVESTMENT REPORT (unaudited)
January 31, 2014

HARRIS COUNTY DEPARTMENT OF EDUCATION (HCDE)

and

HCDE PUBLIC FACILITY CORPORATION (PFC)





MONTHLY INVESTMENT REPORT (unaudited) PURPOSE OF REPORT

- State compliance with state law, HCDE policy and investment strategy.
 Texas Government Code, Section 2256, <u>Public Funds Investment Act</u>; and HCDE CDA (LEGAL) and CDA (LOCAL), <u>Other Revenues: Investments</u>
- Describe investment position at report date.
 HCDE Portfolio by Investment Type
 PFC Portfolio by Investment Type
- State account or fund for each investment asset.
 HCDE Investment Earnings Reports
 PFC Investment Earnings Reports
- State book and market value for each investment asset at beginning and end of the period [quarter].
 HCDE Inventory Report
 PFC Inventory Report
- Present a summary statement for each pooled fund group, including beginning market value; additions
 and changes to market value during the period [quarter]; and ending market value.

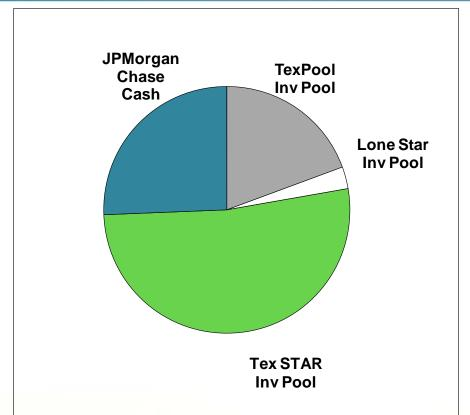
HCDE Inventory Report PFC Inventory Report

MONTHLY INVESTMENT REPORT (unaudited) INVESTMENTS BY FUND BY TYPE AT January 31, 2014



INVESTMENT TYPE	(a) GENERAL FUND	(b) RETIREMENT LEAVE FUND	(c) AGENCY FUNDS	(d) TOTAL HCDE (a) + (b) + (c)	(e) PUBLIC FACILITY CORP	(f) TOTAL FUNDS (d) + (e)
Lone Star Investment Pool	502,048	<u>-</u>	-	502,048	<u>-</u>	502,048
TexPool Investment Pool	2,528,289	866,060	-	3,394,349	<u>-</u>	3,394,349
TexSTAR Investment Pool	20,691,706	-	_	20,691,706	_	20,691,706
Bank-Cash	2,188,260	<u>-</u>	30,708	2,218,968	2,625,618	4,844,586
Totals:	25,910,304	866,060	30,708	26,807,072	2,625,618	29,432,690

MONTHLY INVESTMENT REPORT (unaudited) HCDE Portfolio by Investment Type at January 31, 2014 \$26,807,072

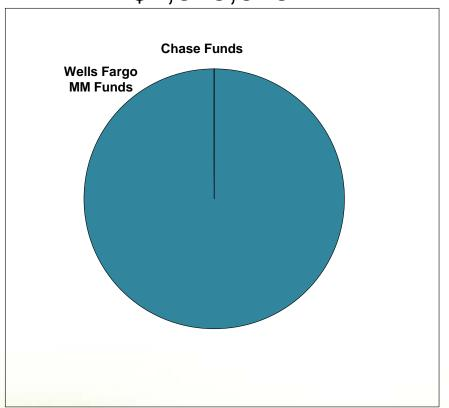


HCDE					
INVESTMENT TYPE	AMT INVESTED	% OF TOTAL			
Bank Money Market Fund Sweep	\$2,218,968	8%			
Investment Pools	\$24,588,104	92%			



MONTHLY INVESTMENT REPORT (unaudited) HCDE Portfolio by Investment Type at January 31, 2014

\$2,625,618



HCDE PFC					
INVESTMENT TYPE	AMT INVESTED	% OF TOTAL			
Bank Money Market Fund Sweep	\$2,625,618	100%			



MONTHLY INVESTMENT REPORT (unaudited) Investment Portfolio Comparison

January 31, 2013 vs. January 31, 2014

	2012	2013	\$ CHANGE FROM A YEAR AGO *	% CHANGE FROM A YEAR AGO
HCDE:				
Lone Star Inv. Pool	501,718	502,048	\$330	0%
TexSTAR Inv. Pool	17,881,965	20,691,706	\$2,809,741	16%
TexPool Inv. Pool	3,392,310	3,394,349	\$2,039	0%
Bank – Sweep & Checking	6,126,739	2,218,968	(\$3,907,771)	-64%
Totals:	\$27,902,732	\$26,807,072	(\$1,095,660)	-4%
HCDE PUBLIC FACILITY CORPORATION:	1,048,594	2,625,618	\$1,577,024	328%
Totals:	\$ 28,951,326	\$ 29,432,690	\$481,364	324%

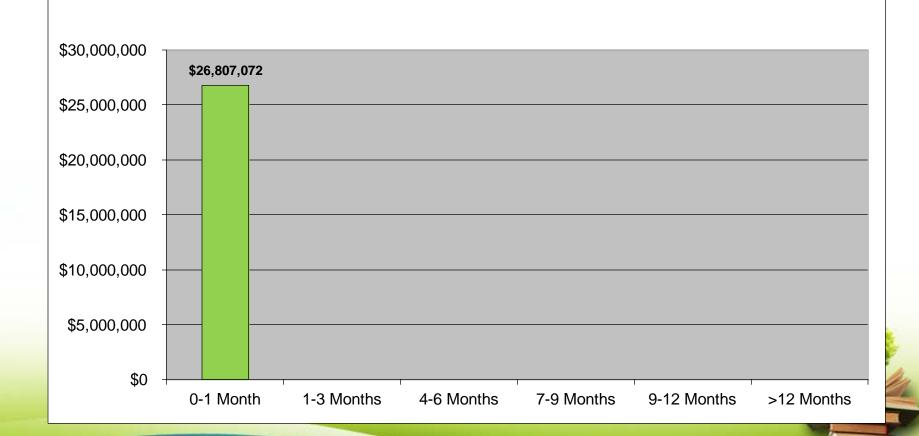
^{*} Note: This column is the comparison of the portfolio from one year ago to this year. The change represents the net additions, deletions, or withdrawals for the period.



MONTHLY INVESTMENT REPORT (unaudited)

HARRIS COUNTY DEPARTMENT OF EDUCATION

General Fund Portfolio by Maturity Dates \$26,807,072 As of January 31, 2014



MONTHLY INVESTMENT REPORT (unaudited) Investment Portfolio at January 31, 2014

HCDE: Book Value	\$26,807,072
■ Market Value	\$26,807,072
Unrealized Gain/(Loss) *	(\$0)
Fiscal Year-to-Date Earnings, HCDE Funds:	\$2,865
HCDE PFC: ■ Book Value	\$2,625,618
■ Market Value	\$2,625,618
Unrealized Gain/(Loss) *	(\$0)
Fiscal Year-to-Date Earnings, HCDE PFC Funds:	\$10

* The loss will not be realized if HCDE holds investments until maturity.

MONTHLY INVESTMENT REPORT (unaudited) Summary Report at January 31, 2014

Beginning Book Value	\$20,543,711
Beginning Market Value	\$20,543,711
Beginning Weighted Average to	
Maturity	1 Day
Ending Book Value	\$26,807,072
Ending Market Value	\$26,807,072
Earnings for Period	\$536
Change in Book Value	\$6,263,361
Change in Market Value	\$6,263,361
Ending Weighted Average to Maturity	1 Day
Period Average Yield	0.028%
Period Average Benchmark **	0.056%

MONTHLY INVESTMENT REPORT (unaudited) Investment Interest Rates and Yields Earned FY2012-13 Compared to FY2013-14

	BANK %		INV PO	OLS %	U S AGE	NCIES %	COMM P	APER %
	FY13	FY14	FY13	FY14	FY13	FY14	FY13	FY14
SEP	.01	.10	.0917	.0406	-	-	-	-
OCT	.01	-	.1018	.0407	-	-	-	-
NOV	-	-	.0918	.0406	-	-	-	-
DEC	-	-	.1016	.0304	-	-	-	-
JAN	-	-	.0810	.0304	-	-	-	-
FEB	ı	-	.0810	-	-	-	-	-
MAR	-	-	.1012	-	-	-	-	-
APR	-	-	.1011	-	-	-	-	-
MAY	-	-	.0610	-	-	-	-	-
JUN	-	-	.0610	-	-	-	-	A STATE OF THE PARTY OF THE PAR
JUL	-	-	.0510	-	-	-	-	
AUG	-	-	.0410					

Q & A

I certify that the foregoing information is true and accurate to the best of my knowledge.

/s/ Jesus Amezcua, Assistant Superintendent

/s/ Rosa Maria Torres, Chief Accounting Officer

/s/ Teresa Coronado, Budget Analyst

/s/ John Weber, Accounting, Reporting and Compliance Officer



